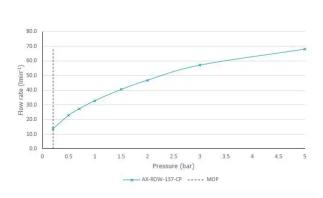
# SPECIFICATION SHEET

COLLECTION: ROWE

PRODUCT CODE: AX-ROW-137-CP





The flow rate displayed is calculated using ideal system conditions. This result should only be taken as an indication as the flow rate may vary depending on the specific in-situ configuration.

## TAP TYPE

Bath Filler

# PLUMBING SYSTEM SUITABILITY

Gravity System, Pumped System, Combination Boiler, Pressurised System

# HANDLES

2 Handle

# HOLES

2 Hole

# MOUNTING

Deck Mounted

## WITH WATER FLOW STRAIGHTENER

No

# **INSTALLATION TOLERANCES**

min-max deck mount 28-40mm

# CONNECTIONS / FITTINGS

2 x 3/4" male threaded conncections

# DECK HOLE DRILL DIAMETER

2 x 28-40mm

tel: 01934 744466 email: sales@vado.com

www.vado.com

WHERE INSPIRATION FLOWS



# SPECIFICATION SHEET

COLLECTION: ROWE

PRODUCT CODE: AX-ROW-137-CP

# MINIMUM OPERATING PRESSURE

0.2 Bar LP

# MAXIMUM OPERATING PRESSURE

5.0 Bar HP

## SPARE PARTS

Cold Ceramic cartridge C-302-RTC Hot Ceramic cartridge C-302-LTC

# **FINISH**

Chrome

# **COLLECTION NAME**

Rowe

# GUARANTEE

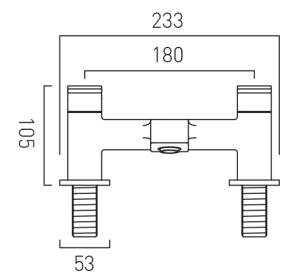
10 Year Guarantee

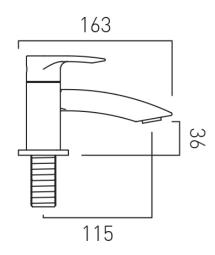


# TECHNICAL DRAWING

COLLECTION: ROWE

PRODUCT CODE: AX-ROW-137-CP





tel: 01934 744466 email: sales@vado.com

www.vado.com



